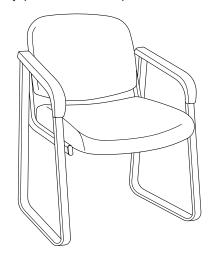
MODEL: 2704+2708+2709/2749+2738+2739+2748



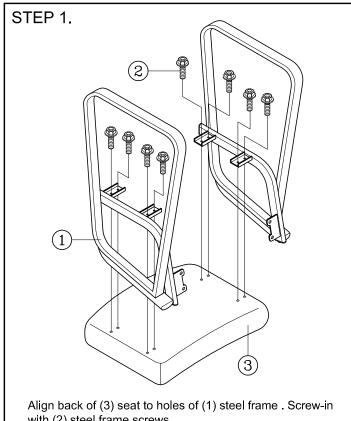
Before assembly, please remove all parts from the carton, verifying that you have the correct quantities, and read all the instructions.



IN THE CARTON:

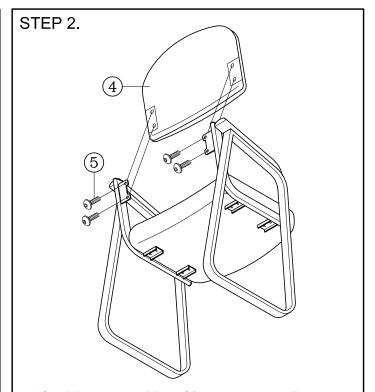
KEY	QTY	DESCRIPTION
1	2	Steel Frame
2	8	Steel Frame Screw (Hex Head)
3	1	Seat
4	1	Backrest
5	4	Backrest Screw (Round Head)

INSTRUCTIONS:



with (2) steel frame screws.

But not making them too tight.



Align (4) backrest to (1) steel frames as shown. Then, screw-in with (5) backrest screws . Adjust (1) steel frames to reach the balance stand point . Securely tighten screws including screws of (3) seat.

A ATTENTION **A**